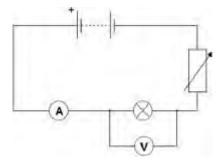
M1.(a)



battery in series with bulb and ammeter

voltmeter in parallel with bulb

variable resistor or variable power pack or potentiometer

(b) A is brighter because it has a higher current (than lamp B at any p.d.)

(therefore A has a) higher power output (than bulb B) accept higher energy output per second

(c) lower current (than lamp A) for the same potential difference accept answer in terms of R = V/I

1

1

1

1

1

1

1

lower gradient (than lamp A)

(d) 0 – 2 Volts

allow a range from 0 V up to any value between 1 and 2 V.

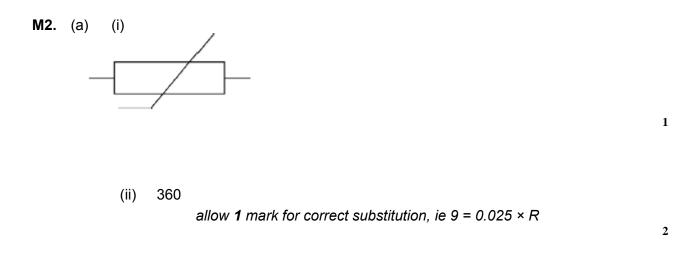
(for an ohmic conductor) current is directly proportional to potential difference allow lines (of best fit) are straight and pass through the origin

1

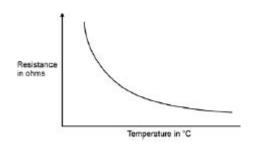
1

1

(so) resistance is constant



(iii) sketch graph of correct shape, ie



(iv) An automatic circuit to switch a heating system on and off.

1

1

1

1

- (b) so ammeter reduces / affects current as little as possible accept so does not reduce / change the current (it is measuring) accurate reading is insufficient not change the resistance is insufficient
- (c) gives a common understanding accept is easier to share results accept can compare results do not need to be converted is insufficient prevent errors is insufficient

(d) replace Bunsen (and water) with a lamp accept any way of changing light level

> replace thermometer with light sensor accept any way of measuring a change in light level datalogger alone is insufficient

1

1

M3. (a) 35

an answer with more than 2 sig figs that rounds to 35 gains 2 marks allow 2 marks for correct method, ie $\frac{230}{6.5}$ allow 1 mark for I = 6.5 (A) or R = $\frac{230}{26}$ an answer 8.8 gains 2 marks an answer with more than 2 sig figs that rounds to 8.8 gains 1 mark

3

1

1

1

1

[7]

(b) (maximum) current exceeds maximum safe current for a 2.5 mm² wire accept power exceeds maximum safe power for a 2.5 mm² wire

or(maximum) current exceeds 20 (A) (maximum) current = 26 (A) is insufficient

a 2.5 mm² wire would overheat / melt accept socket for wire do **not** accept plug for wire

(c) a.c. is constantly changing direction

 accept a.c. flows in two directions
 accept a.c. changes direction
 a.c. travels in different directions is insufficient

d.c. flows in one direction only

correct circuit symbols

circuit symbol should show a long line and a short line, correctly joined together example of correct circuit symbol:



- (b) (i) 6 (V)
 allow 1 mark for correct substitution, ie
 V = 3 × 2 scores 1 mark
 - provided no subsequent step

2

2

1

1

(ii) 12 (V)
ecf from part (b)(i)
18 - 6
or
18 - their part (b)(i) scores 1 mark

 (iii) 9 (Ω)
 ecf from part (b)(ii) correctly calculated 3 + their part (b)(ii) / 2
 or
 18 / 2 scores 1 mark
 provided no subsequent step

(c) (i) need a.c.

battery is d.c.

2

1

(ii) 3 (A)

allow **1** mark for correct substitution, ie 18 \times 2 = 12 \times I_s scores **1** mark

2 [12]

M5.	(a)	(because the) potential of the live wire is 230 V	1
		(and the) potential of the electrician is 0 V	1
		(so there is a) large potential difference between live wire and electrician	1
		charge / current passes through his body allow voltage for potential difference	1
	(b)	diameter between 3.50 and 3.55 (mm) allow correct use of value of cross-sectional area of 9.5 to 9.9 (mm²) with no final answer given for 1 mark	2
	(c)	18000 = I × 300	1
		I = 18000 / 300 = 60	1
		13 800 = (60²) × R	1
		R = 13 800 / 60 ²	1
		3.83 (Ω)	1

allow 3.83(Ω) with no working shown for **5** marks answer may also be correctly calculated using P = IV and V = IR if 230 V is used.

[11]